

Left**Field**

Flax Market Update

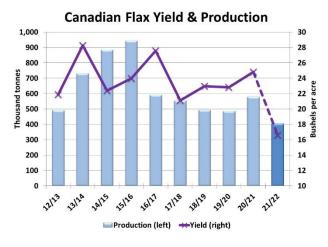
September 8, 2021

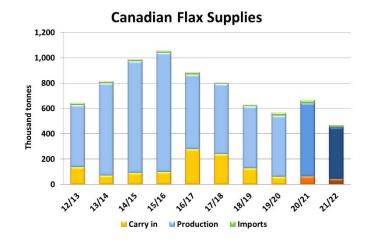
What is Happening Now:

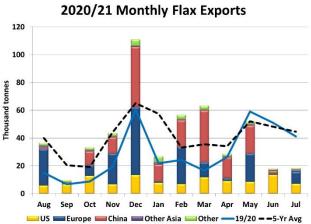
- StatsCan estimated the 2021 flax crop at 415,000 tonnes on a yield of 16.6 bu/acre. This is 30% smaller than 2020 despite a 10% acreage increase.
- Exports for the full 2020/21 marketing year were 496,000 tonnes, 42% more than 2019/20 but the 200,000 tonne drop in 2021/22 supplies will force a sharp cut in exports.
- The Kazakh flax crop was also reduced by drought, which will limit export availability.
- Canadian and US flax prices are at record highs and the momentum is higher for now.

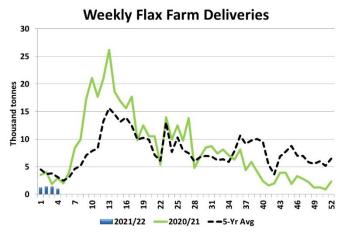
What to Watch For:

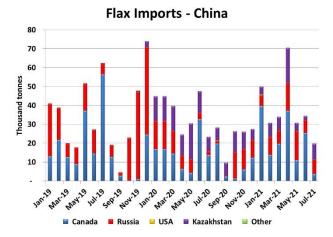
- China's flax crop likely recovered somewhat in 2021 and could reduce import needs in 2021/22.
- The drought-reduced US flax crop will require more flax imports but crush volumes have been trending lower.
- Low commercial flax stocks will keep buyers bidding aggressively to meet sales.
- The extreme flax prices will dampen demand at some point, but that hasn't occurred yet.
- Strong prices should encourage more plantings in 2022 but acreage competition will be intense.

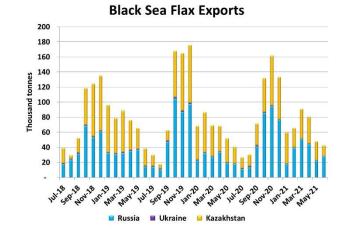


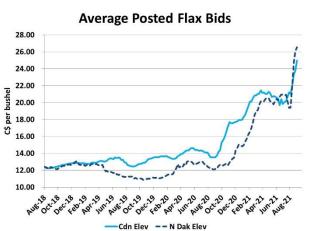


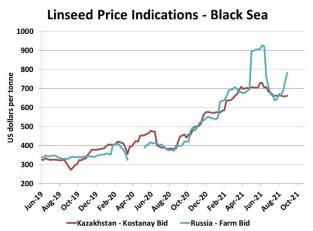












Latest Data:

Flax Price Indications

All values in US\$ per tonne

		This	Week	4 Wks	Year
Туре	Location	week	Ago	Ago	Ago
1C	Saskatoon	717	708	641	415
1C	Wpg, MB	718	719	636	385
Brown	N Dakota	813	776	608	363
Golden	N Dakota	846	787	591	364
Linseed	NW Europe	905	887	847	535
Linseed	Ukraine	711	715	599	546
Linseed	Russia	741	687	642	401
Linseed	Kazakhstan	662	659	663	418
Linseed	CNF China	1,000	-	860	545

Flax Movement

Quantities in tonnes

	Year-to-	Last	5-Yr Avg-
	date	YTD	to-date
Farm Deliveries	5,300	13,100	15,320
Elev Shipments	5,000	9,300	23,080
Commercial Stocks	22,300	21,500	51,940
Exports to:			
US	108,535	94,575	107,070
China	173,746	133,813	276,202
Europe	175,458	91,293	80,698
Other	38,570	30,722	29,445
Total	496,309	350,403	493,415